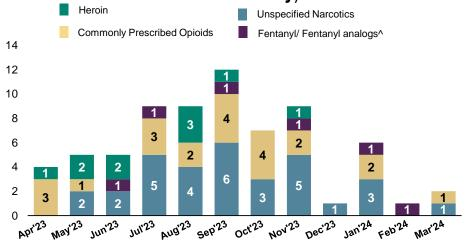


## **New Hanover County**

### 2024\*YTD

# **10** OPIOID OVERDOSE EMERGENCY DEPARTMENT VISITS

# Opioid Overdose ED Visits Last 12 Months by Drug Class: New Hanover County, 2023-2024\*

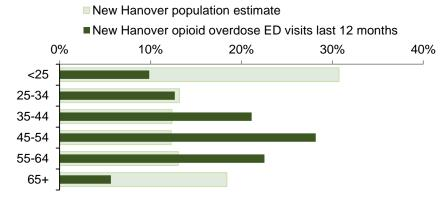


Note: ED visit data is provisional; YTD: Year to date;

For case definitions, go to

https://www.inuryfreenc.ncdhhs.gov/DataSurveillance/poisoning/SummaryTableforPoisoningDefinitions.pdf

### **Opioid Overdose ED Visits by Age Group**



Opioid Overdose ED Visits in New Hanover County for 2024\*

compared to

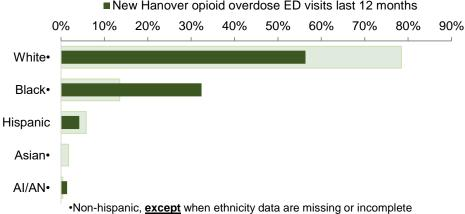
22

in Jan-Mar 2023

Source: NC DETECT: Data Source: ED; Custom Event: Overdose: Opioid Overdose V.2 (ICD-9/10-CM)

#### **Opioid Overdose ED Visits by Race Ethnicity**

New Hanover population estimateNew Hanover opioid overdose ED visits last 12 months



•Non-hispanic, except when ethnicity data are missing or incomplete (less than 85% ethnicity data available); if ethnicity is missing, race categories include both Hispanic and Non-Hispanic. Al/AN (American Indian/ Alaskan Native).

Note: NC DETECT is North Carolina's statewide syndromic surveillance system. There may be data quality issues affecting our counts: counties with <10 cases may not be true lack of opioid overdose cases but data quality issues; additionally, some hospitals use non-specific poisoning codes rather than specific opioid poisoning codes. For questions contact SubtanceUseData@dhhs.nc.gov

